Technical sheet:

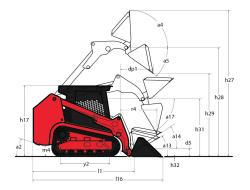
1350 RT

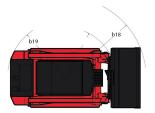




Capacities		Metric
perating Weight		2953 kg
perating Capacity at 35% Tipping Load		612 kg
perating Capacity At 50% Tipping Load		875 kg
pping capacity		1750 kg
eight and dimensions		<u> </u>
verall Operating Height - Fully Raised	h27	3670 mm
eight to Hinge Pin – Fully Raised	h28	2794 mm
each - Fully Raised	dp1	592 mm
ump angle at full height	a5	40 °
ump Height - Fully Raised	h29	2123 mm
aximum Rollback Angle - Fully Raised	a4	98 °
verall Height to Top of ROPS	h17	1930 mm
verall length with bucket	116	3076 mm
verall Length without Bucket	110 11	2360 mm
•		
pecified Height	h31	1494 mm
each at Specified Height	r4	771 mm
ump angle at specified height	a17	75 °
laximum Rollback Angle at Ground	a13	28 °
arry Position	d5	165 mm
laximum Rollback Angle at Carry Position	a14	28 °
igging Position	h32	18 mm
ngle of Departure with STD Counterweight		28 °
round clearance	m4	213 mm
rack gauge	b10	1148 mm
rack Shoe Width	b20	300 mm
rawler base	у2	1168 mm
verall width less bucket	b1	1448 mm
ucket Width	e1	1524 mm
learance Radius - Front with Bucket		1918 mm
learance Circle - Rear	wa1	1440 mm
rack Type / Track Rollers / Roller Type		Rubber / 4 / Steel
erformances		
round Speed - Single Speed		10 km/h
rawbar Pull/Tractive Effort		3248 kg
ucket Breakout - Tilt Cylinder		1588 kg
ucket Breakout - Lift Cylinder		1692 kg
ingine		
ngine brand		Yanmar
ngine model		4TNV88C-KMS
lotor Type		Radial Piston
ross Power (kW) / Gross Power		34.30 kW / 2500 rpm
attery		12 V
old Cranking Amps at Temperature (CCA)		800 A
Itemator - Voltage / Ampere		12 V / 100 A
ydraulics		,
tandard flow - Auxiliary hydraulics		63.60 l/min
ank capacities		03.00 (/111111
<u> </u>		6.40 l
il Pan Capacity		
ydraulic tank capacity		34.80
uel tank		59.40 I

Dimensional drawing








Equipment

Lifting function	
All-Tach® Attachment Mounting System	Standard
Auxiliary Hydraulics	Standard
IdealTrax™ Automatic Track Tensioning System	Standard
Lighting	
Beacon	Optional
Road Lights	Optional
Motorization/Power	
Combination Radiator & Hydraulic Oil Cooler	Standard
Dual-Element Air Cleaner with Indicator	Standard
Engine Auto-Shutdown System	Optional
Engine Block Heater	Optional
Glowplugs Starts Assist	Standard
Operator station	
Bluetooth car radio	Optional
Full-Suspension Seat	Optional
Joystick controls	Standard
Multi-Function Display Screen	Standard
ROPS/FOPS Level II Overhead Guard	Standard
Other options	
Selectable Self-Leveling Hydraulic Lift Action 4	Optional
Safety	
4 point lift	Optional
Anti-Vandalism Protection	Standard
Back-Up Alarm	Standard
Engine Alert System with Error Display	Standard
Secondary functions	
Counterweight	Optional





Siège Social 430 rue de l'Aubinière - 44150 Ancenis Cedex - France Tel: +33(0)2 40 09 10 11 - Fax: +33 (0)2 40 09 10 97 www.manitou.com



This brochure describes versions and configuration options for Manitou products which may be fitted with different equipment. The equipment described in this brochure may be standard, optional or not available depending on version. Manitou reserves the right to change the specifications shown and described at any time and without prior warning. The manufacturer is not liable for the specifications given. For more information, contact your Manitou dealer. Non-contractual document. Product descriptions may differ from actual products. List of specifications is not comprehensive. The logos and visual identity of the company are the property of Manitou and may not be used without authorisation. All rights reserved. The photos and diagrams contained in thisbrochure are provided for information only.

MANITOU BF SA - Limited company with board of directors - Share capital: 39,668,399 euros - 857 802 508 RCS Nantes