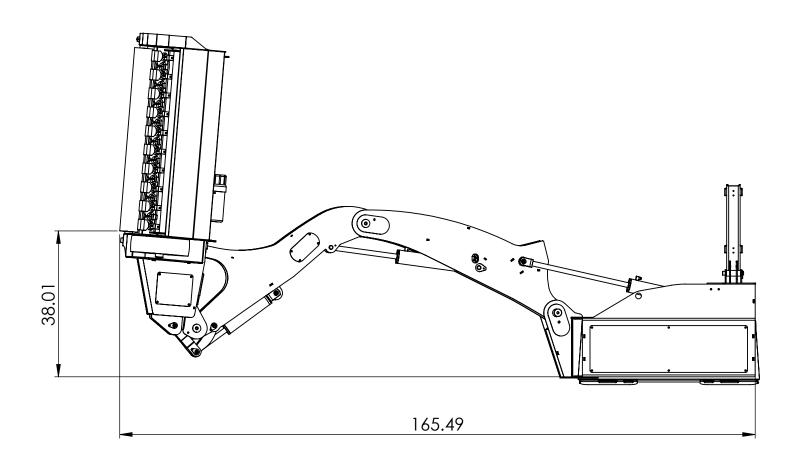
SWF580-Max working length in vertical position.



PROPRIETARY AND CONFIDENTIAL WRITTEN PERMISSION OF BAUMALIGHT IS PROHIBITED.

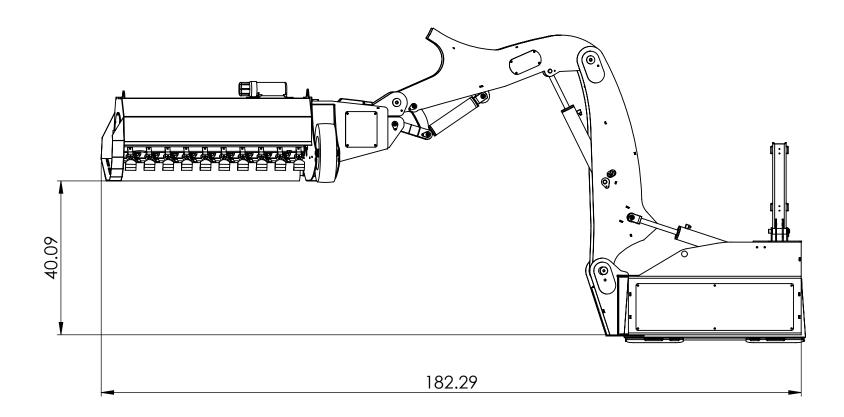


SWF580-Boom & Stick

23-08-2016 SCALE: 1:25 SHEET 1 OF 11 DO NOT SCALE DRAWING

DWG. NO. **SWF580** REV

SWF580-Max height above the side of the hedge.



PROPRIETARY AND CONFIDENTIAL WRITTEN PERMISSION OF BAUMALIGHT IS PROHIBITED.



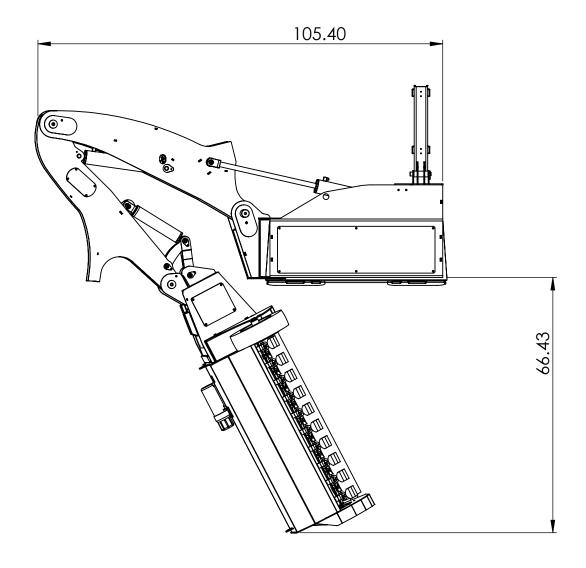
Description	SWF580-Boom & Stick

23-08-2016 SCALE: 1:25 SHEET 2 OF 11 DO NOT SCALE DRAWING

DWG. NO. **SWF580**

REV

SWF580-Max down.



PROPRIETARY AND CONFIDENTIAL

THE INFORMATION CONTAINED IN THIS DRAWING IS THE SOLE PROPERTY OF BAUMALIGHT. ANY REPRODUCTION IN PART OR AS A WHOLEWITHOUT THE WRITTEN PERMISSION OF BAUMALIGHT IS PROHIBITED.

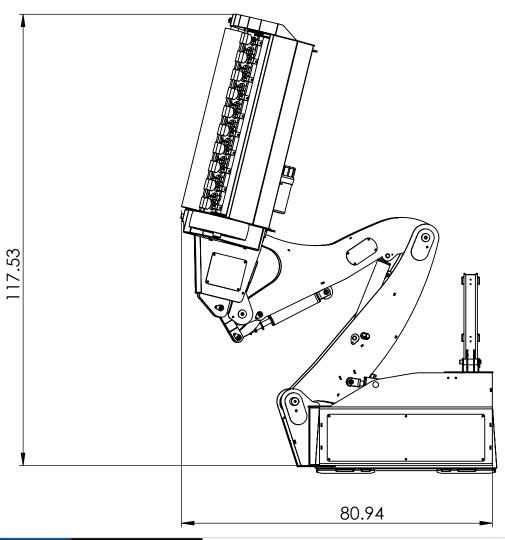
S N	BAUMA	LIGHT	

DWG. NO. SWF580

REV A

4 3 2

SWF580-Folded up-in for travel.



PROPRIETARY AND CONFIDENTIAL

WRITTEN PERMISSION OF BAUMALIGHT IS PROHIBITED.

THE INFORMATION CONTAINED IN THIS DRAWNING IS THE SOLE PROPERTY OF BAUMALIGHT, ANY REPRODUCTION IN PART OR AS A WHOLEWITHOUT THE WRITTEN PERMISSION OF BAUMALIGHT

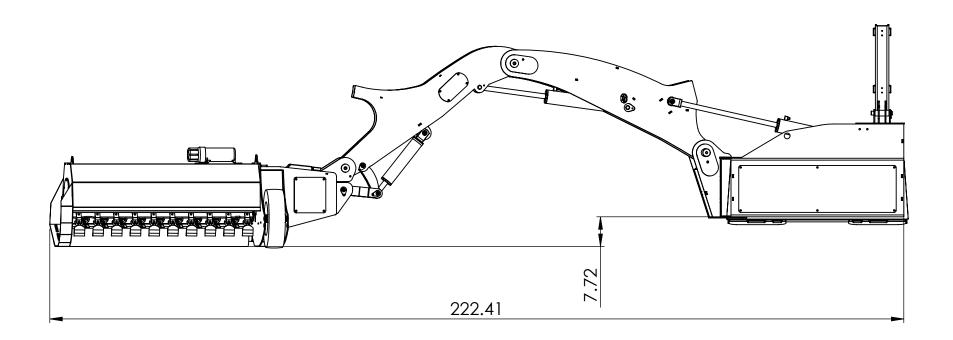
escription	SWF580-Boom	& S	Stick
/C3CHPHOTI	3111 000 D00111	\sim	

23-08-2016 SCALE: 1:25 SHEET 4 OF 11 DO NOT SCALE DRAWING

DWG. NO. **SWF580**

REV

SWF580-Max reach in horizontal position. (Max reach)



PROPRIETARY AND CONFIDENTIAL

THE INFORMATION CONTAINED IN THIS DRAWING IS THE SOLE PROPERTY OF BAUMALIGHT. ANY REPRODUCTION IN PART OR AS A WHOLEWITHOUT THE WRITTEN PERMISSION OF BAUMALIGHT IS PROHIBITED.

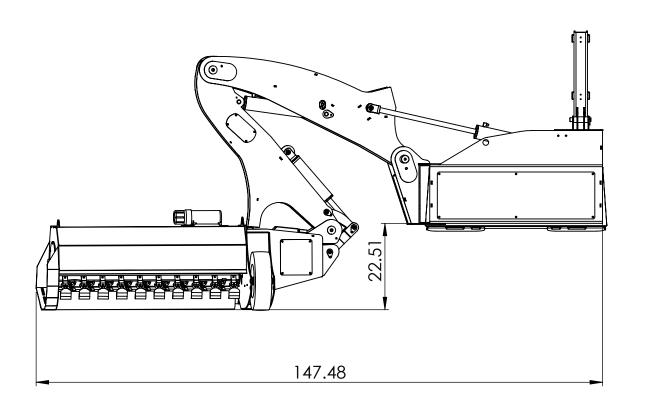
Description	SWF580-Boom	&	Stick
2 000		•	

DWG. NO. **SWF580**

REV A

4 3 2

SWF580-Max down tilted up.



PROPRIETARY AND CONFIDENTIAL

WRITTEN PERMISSION OF BAUMALIGHT IS PROHIBITED.



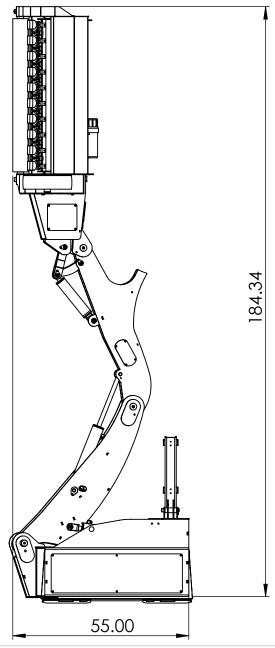
escription	SWF580-Boom	ጲ	Stick
Cachiphon	3111 300 500111	Œ	

23-08-2016 DWG. NO. SCALE: 1:25 SHEET 6 OF 11 DO NOT SCALE DRAWING

SWF580

REV

SWF580-A trimming high vertical hedge.



PROPRIETARY AND CONFIDENTIAL

WRITTEN PERMISSION OF BAUMALIGHT IS PROHIBITED.



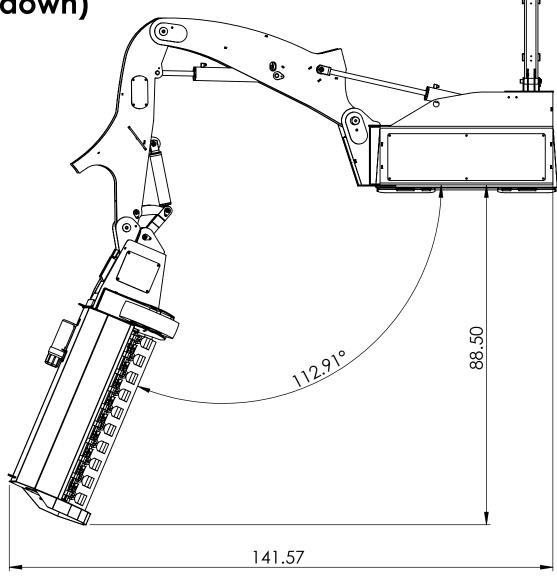
escription	SWF580-Boom	ጲ	Stick
63CHPHOH	3111 300 000111	Œ	JIICK

23-08-2016 SCALE: 1:30 SHEET 7 OF 11 DO NOT SCALE DRAWING

DWG. NO. **SWF580** **REV**

SWF580-Cutter head very steep ditch.

(Max angle down)



PROPRIETARY AND CONFIDENTIAL

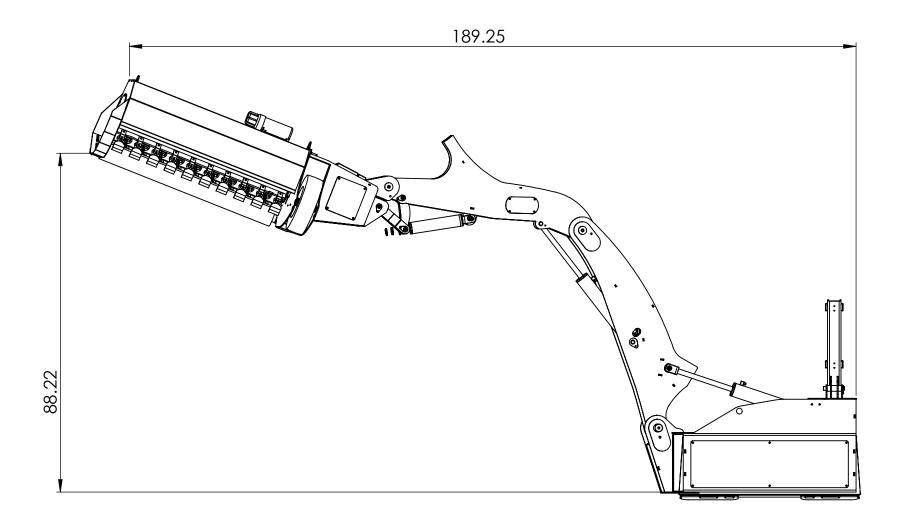
THE INFORMATION CONTAINED IN THIS DRAWING IS THE SOLE PROPERTY OF BAUMALIGHT. ANY REPRODUCTION IN PART OR AS A WHOLEWITHOUT THE WRITTEN PERMISSION OF BAUMALIGHT IS PROHIBITED.

S	PALIBA	
Ν		ALIGHT.
T		

Description	SW	F580-Boo	m & Stick		
Weight Ibs.	DATE 23-08-2016		DWG. NO.		REV
DO NOT SCALE DRAWING	SCALE: 1:30	SHEET 8 OF 11		SWF580	Α

4 3 2

SWF580-Max angle up.



PROPRIETARY AND CONFIDENTIAL

WRITTEN PERMISSION OF BAUMALIGHT IS PROHIBITED.



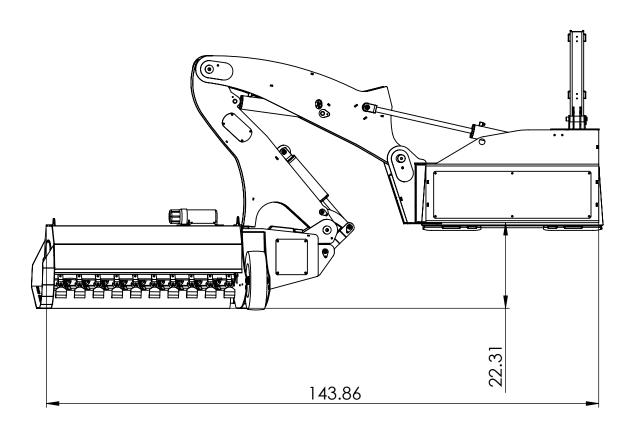
Description	SWF580-Boom & Stick

23-08-2016 SCALE: 1:30 SHEET 9 OF 11 DO NOT SCALE DRAWING

DWG. NO. **SWF580**

REV

SWF580-Bottom of a Ditch.



PROPRIETARY AND CONFIDENTIAL

WRITTEN PERMISSION OF BAUMALIGHT IS PROHIBITED.



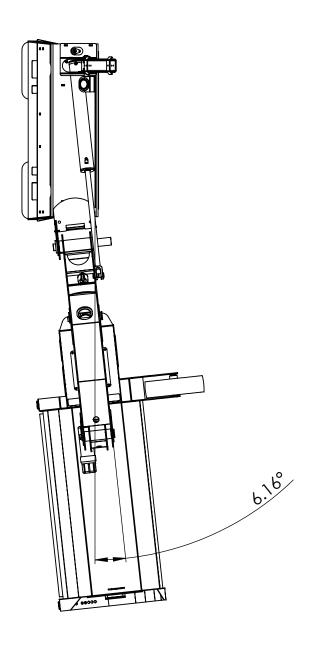
Description	SWF580-Boom	ጸ.	Stick
Description	3 4 4 1 200-000111	α	SHCK

23-08-2016 DWG. NO. SCALE: 1:30 SHEET 10 OF 11 DO NOT SCALE DRAWING

SWF580

REV

SWF580-Break Away.



PROPRIETARY AND CONFIDENTIAL

WRITTEN PERMISSION OF BAUMALIGHT IS PROHIBITED.



Description	SWF580-Boom & Stick

23-08-2016 SCALE: 1:30 SHEET 11 OF 11 DO NOT SCALE DRAWING

DWG. NO. **SWF580**

REV